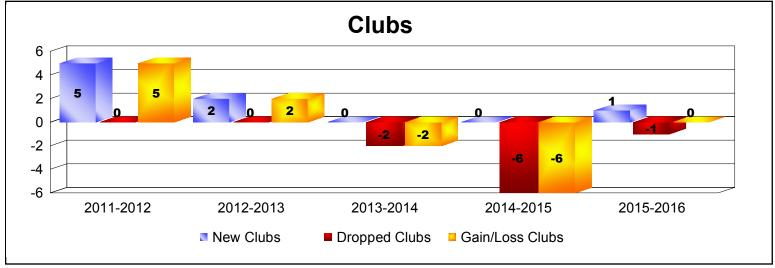
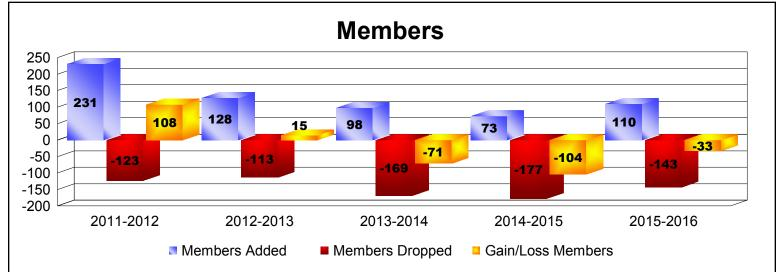
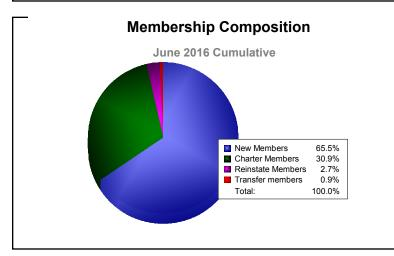
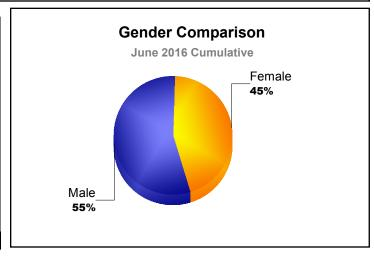
District 130 As of June 2016 Cumulative

Year	New Clubs	Dropped Clubs	Gain/ Loss Clubs	New Members	Charter Members	Reinstate Members	Transfer Members	Total Member Added	Total Members Dropped	Gain/ Loss Members
2011-2012	5	0	5	123	104	3	1	231	-123	108
2012-2013	2	0	2	75	41	12	0	128	-113	15
2013-2014	0	-2	-2	84	9	4	1	98	-169	-71
2014-2015	0	-6	-6	69	1	1	2	73	-177	-104
2015-2016	1	-1	0	72	34	3	1	110	-143	-33
Average	2	-2	0	85	38	5	1	128	-145	-17









MBR0065 Page 1 of 1 9/15/2016 10:45:36AM